


HAUK CUSTOM POOLS

HOW TO
WINTERIZE YOUR
FILL LINE HOSE






HOW TO WINTERIZE YOUR HOSE BIBB



STEP 1

Locate pool fill
line connection to
hose bibb at
house.



STEP 2

Disconnect white flex plumbing from "Y" valve at the hose bibb.




STEP 3

Cover hose bibb with insulation product.

*Please note that this step by step tutorial covers the majority of our equipment, but not all. Please adapt and if you still have issues submit an online winterizing service request.

STEPI

Locate pool fill line connection to hose bib at house.






STEP 2

Using a pliers disconnect white flex plumbing from "Y" valve at the hose bibb.

Tools needed: Pliers







STEP 3

Cover hose bib with insulation product.







HAUK CUSTOM POOLS

WWW.HAUKCUSTOMPOOLS.COM

